

Future Innovations in Electric Transportation

Lincoln Electric Systems Webinar

Mark Kosowski P.E. EPRI

Technical Executive mkosowski@epri.com

August 5, 2020









Agenda













Autonomous Vehicles

New EV Truck Models CROSSOVERS, PICKUPS, AND SUVS


































Ford 150




















Toyota RAV4 Prime Plug-in Hybrid



180

kWh Battery (105, 135 kWh)

< 6.0

seconds 0-60 mph

230 to **400**

miles range

125

mph

0 550

kW

\$70,500

to **\$80,500**



120

kWh Battery

200

miles range

450

kW

4.5

seconds 0-60 mph

~\$125,000

900

Nm



300 miles range



80 kWh Battery 200 miles range

296 kW

4.8 seconds 0-60 mph

760

Nm





2 800 Models- SUT and SUV V Battery

35kW kW Fast Charge Capable

\$70,000

www.epri.com



~\$75,000

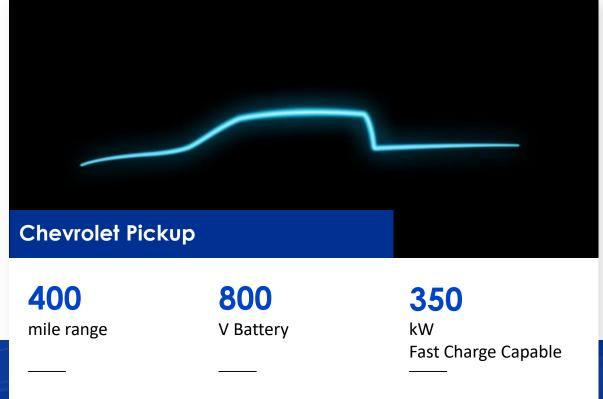


200 kWh Useable Battery

465 miles range

0.42 kWh/mile

\$39,000 to \$69,000





Plug-in Hybrid Trucks Available in 2021



60

kWh Battery (40 kWh Useable)

7.2

kW

Export Power

0.65L

two cylinder engine

< 6.0

seconds 0-60 mph

310 miles

range with engine

\$52,500



BEV/FCEV

160

2.9

∼ 600 Miles range

kWh Battery

75

Seconds 0-60 mph

mph Max Speed

and 1230 Nm

666

kW

Plug-in Hybrid Trucks Available in 2021



2.5L

four cylinder Atkinson engine 39

miles range

90

MPGe EPA Economy

130

kW and 228 Nm 5.8

seconds 0-60 mph

\$39,200

Summary of Near-term Trucks, SUVs, and Vans

ОЕМ	Model	Style	Туре	Available	Range (miles)	Battery Energy (kWh)	0-60 mph time (sec)	Fuel Cell Power (kW)	# of Motors	Starting Price	Towing (pounds)
Bollinger	B2	Truck	EV	2021	200	120	4.5	-	2	\$125,000	7,500
Ford	150	Truck	EV	2021	300			-	1	\$30,000	> 11,000
Ford	Cargo Van	Van	EV	2022				-			
Ford	Lincoln	SUV	EV					-			
GM	Hummer	SUT	EV	2022				-		\$70,000	
GM	Hummer	SUV	EV	2022				-			
GM-Cadillac	Lyriq	SUV	EV	2022				-		\$75,000	
GM-Chevrolet	Silverado	Truck	EV	2023	400			-			
Mercedes	EQC	SUV	EV	2021	200	80	4.8				
Nikola	Badger	Truck	EV	2021	300	160	2.9	-	4		
Rivian	R1T	Truck	EV	2020	>230	105	6.0	-	4	\$70,500	11,000
Rivian	R1T	Truck	EV	2021	>300	135	6.0	-	4	\$75,500	11,000
Rivian	R1T	Truck	EV	2021	>400	180	6.0	-	4	\$80,500	11,000
Rivian	R1S	SUV	EV	2021				-			
Tesla	Cybertruck	Truck	EV	2022	>250			-	1	\$39,900	7,500
Tesla	Cybertruck	Truck	EV	2022	>300			-	2	\$49,900	10,000
Tesla	Cybertruck	Truck	EV	2022	>500			-	3	\$69,900	14,000
Nikola	Badger	Truck	EV /H2	2021	600	160	2.9	120	4		>8,000
Lordstown	Endurance	Truck	PHEV	2021	310 w/eng		6.0	-	4	\$52,500	
Toyota	RAV4 Prime	SUV	PHEV	2021	42	103	5.8	-	1	\$39,220	

Evolution of BATTERY TECHNOLOGY



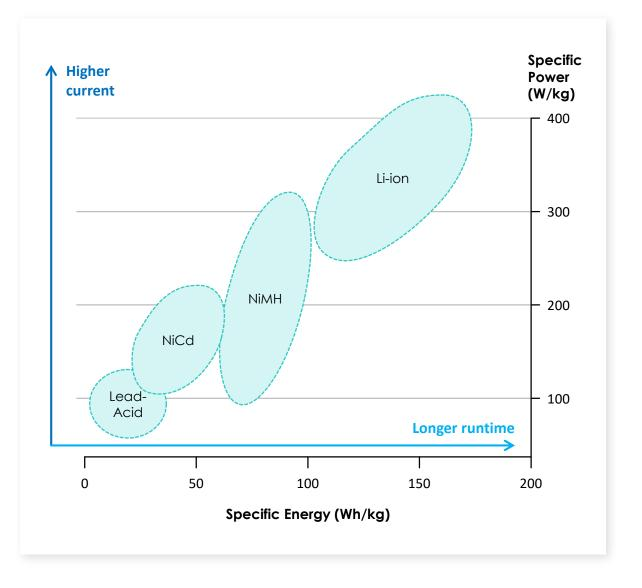
Chargeable Batteries

Specific Energy

is like the amount of water in a tank. It's the amount of energy a battery holds in total.

Specific Power


is the speed at which that water can pour out of the tank. It's the amount of current a battery can supply for a given use.





Battery Evolution for Vehicles

Li-lon



Nickel-Metal Hydride

Recombinant Lead Acid

16





1997 GM EV133 kWh

Transit BUSES AND FLEETS



US Transit Bus Fleets

168

different known transit programs as of the 4th Quarter of 2019

46

States

12

Universities

1 Utility 11

Airports

3

Privately owned

1

National park

Electric buses cost \$200,000 more than diesel alternatives on average, but they save an estimated \$400,000 in fuel and maintenance over their 12 year or 500,000-mile lifespan

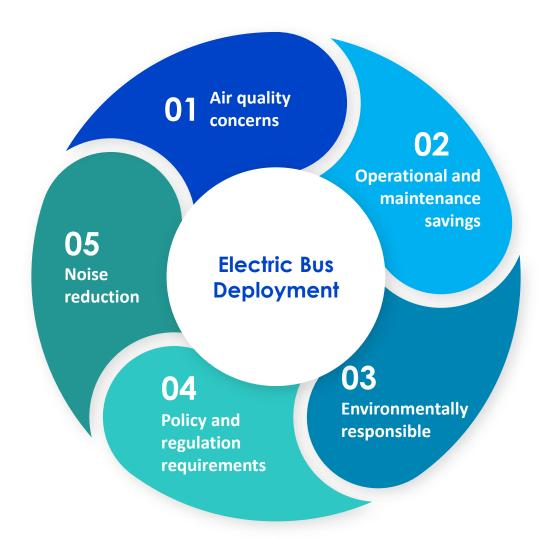
According to the U.S. Department of Transportation, one zero-emissions bus can eliminate 1,690 tons of carbon dioxide over its 12-year life span, the equivalent of removing 27 cars from the road.

Greensboro, South Carolina Transit Authority (GTA) expects to save \$350k in fuel and maintenance over the typical 12-year lifespan of each bus and reduce carbon dioxide emissions by 687,500 lbs./year.

Transportation District Commission of Hampton Roads, (HRT) Virginia estimates they spend \$19k/year to fuel for one diesel bus compared to \$3,200/year to electrifying one bus per the 2017 rates.

82% of the fleets are federally funded.

Why battery electric buses?



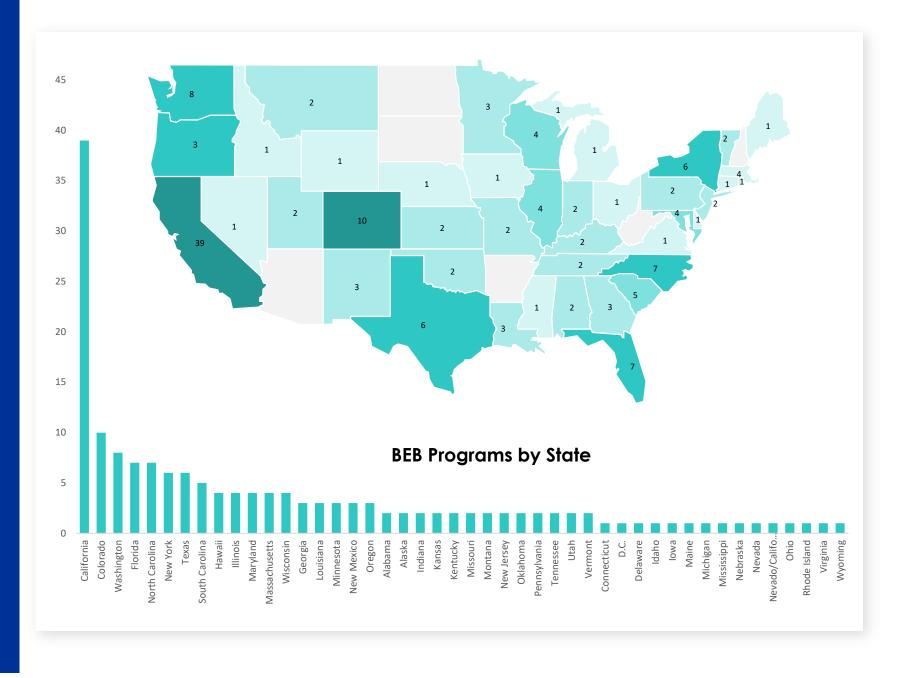
Place	Year planned to go all electric
Antelope Valley, CA	2018
Park City, UT	2022
Los Angeles County, CA	2030
Indianapolis, IN	2032
King County, WA	2034
San Francisco, CA	2035
California	2040
New York	2040
Portland, OR	2040
Washington D.C.	2045

Electric Bus Pilots in the U.S. by State

Solar examples:

Alabama's A&M University
Fresno County Rural Transit Agency
Via Mobility Services Boulder, Colorado
Jacksonville Transportation Authority (JTA)
City and County of Honolulu
Connect Transit, Bloomington Illinois
Martha's Vineyard Transit Authority (VTA)
City of Rochester, Minnesota
Chapel Hill, North Carolina
Via Metro Transit, San Antonio
San Diego International Airport

Fleet sizes estimated. If grant has been awarded but no decision has made yet fleet size was considered one.



Automatic Charging CONDUCTIVE AND INDUCTIVE

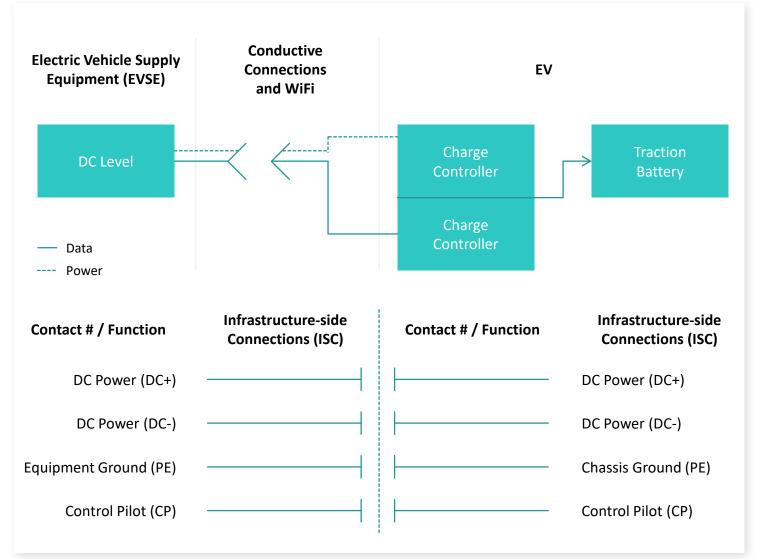


Automated Connectors SAE J-3105 Recommended Practice

The Recommended Practice published in January 2020 as a family of documents connected together by a main document.

The main document J-3105 will contain the significant common parts of the system (about 90%). It will include:

- Electrical Interface
- Power Flow (up to 600 kW)
- Communications
- Safety
- Systems




Automated Connectors SAE J-3105



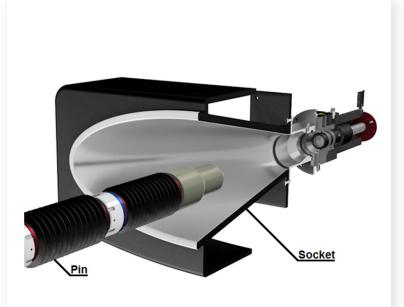
Infrastructure-mounted Cross
Rail Connection

(Most prevalent in the US)



Vehicle-mounted Pantograph Connection

(Most prevalent in Europe)



SAE J-3105-3

Enclosed Pin and Socket Connection

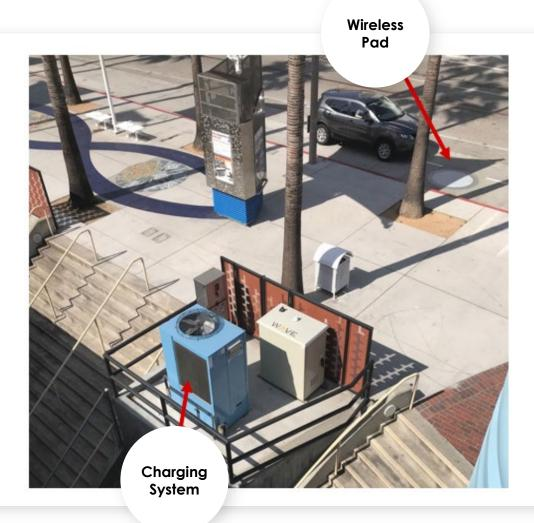
(Most prevalent on shipping docks)



Automated Wireless Connectors

In front of the Long Beach Convention Center, is a 50 kW Wireless (Inductive) charge station.

- 250 kW stations are available as well as developments for 500 kW and 1000 kW.
- Bus stops above the pad and charging begins over a 8 to 10 inch air gap.
 Effectively at about 85%. The frequency is about 10 kHz. Signal is rectified on the bus to DC.
- Alignment of the bus is important.



All-Electric Transit Buses





Most transit buses are equipped with SAE J-1772 CCS #1 manual connectors for charging up to 150 kW

Many transit buses are equipped with automatic charging based on SAE J-3105 connections with power levels up to 500 kW and developing up to 1000 kW

Many transit buses are using wireless charging based on SAE J-2954-2 up to 250 kW



All-Electric Transit Buses







All-Electric Transit Buses







© 2020 Electric Power Research Institute, Inc. All rights reserved.

27


All-Electric Transit Buses and H2-Electric Transit Buses







Schiphol Airport All-Electric Transit Bus Fleet- Amsterdam



100 x 60-foot Transit Buses (VDL)

13 MW installed Power

84 x 30 kW Charging Hoods (J-3105-2)

23 x 450 kW Opportunity Charging Hoods (J-3105-2)

2 x 25 kW Mobile Chargers in the Workshop

Four Locations Outside Depots or Opportunity Charging

Full Operation with 24/7 Service

Six different lines gathering more than 18,000 miles/day (6.8M miles/yr)

Buses are equipped with 169 kWh of battery

Greenfield build



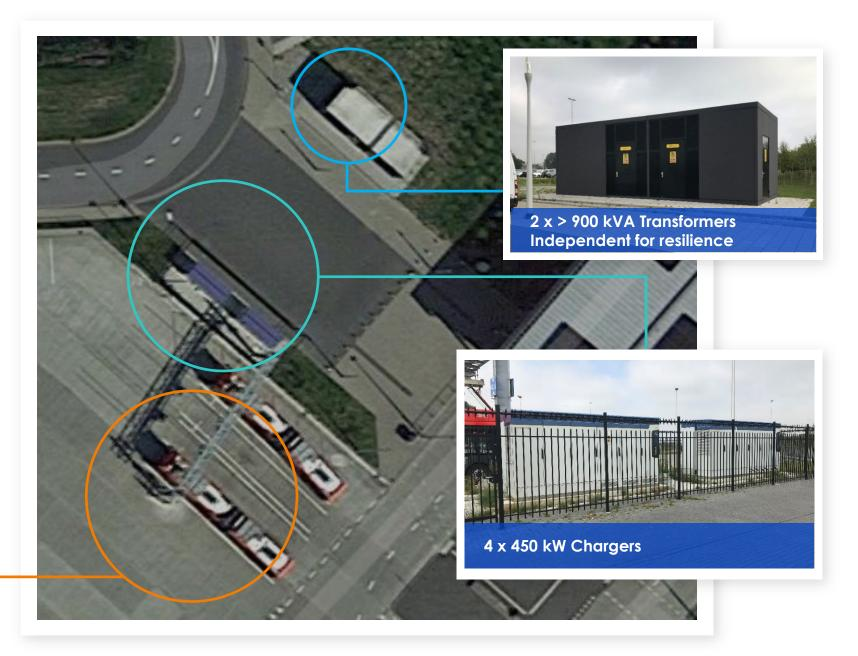
Schiphol Depot

Forty-Eight 30 kW Charge Hoods
Five 450 kW Charge Hoods
Five Independent transformers
for resilience



Schiphol Opportunity Charging





Schiphol Opportunity Charging





UL Listed DC Chargers


50 kW | \$ 62k

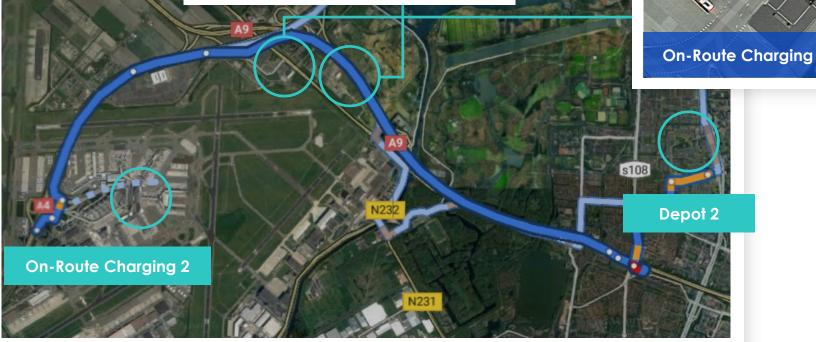
450 kW | \$ 333k

Schiphol Opportunity Charging




Schiphol Airport, Amsterdam





Vehiclemounted Pantograph Connection







Eindhoven Opportunity Charging

Eindhoven is one hour south of Amsterdam

43 All-Electric Buses with **Automatic Depot Charging Indoors**

Heliox and VDL initial deployment

Heliox and VDL headquarters and manufacturing is near Eindhoven



© 2020 Electric Power Research Institute, Inc. All rights reserved.



Eindhoven Opportunity Charging Alignment



Operator aligns the yellow line on the bus floor with the white line on the street

Eindhoven Opportunity Charging




On-route chargers are located at the depot and the Eindhoven Airport



A bumper on the pavement stops the bus for the proper alignment with the hood.

Eindhoven Indoors Depot



Eindhoven Indoors Depot

Charger Cabinets are up off the floor to easily get the power in and out.

Power is routed in conduit to the ceiling and then to each charging hood







Santiago, Chile



A total of 285 BYD buses are currently operational in Chile. A total of 386 electric buses are currently operational in Chile.

Charging takes about 5 hours for the 150 miles of range for the buses.



www.epri.com

AUTONOMOUS VEHICLES (AV)



Autonomous Vehicles https://www.marketwatch.com/press-release/autonomous-vehiclemarket-by-development-trends-investigation-2020-and-forecast-to-2027-2020-07-09

Self-driving cars, also known as autonomous vehicles (AV), are a key innovation in the automotive industry

A high growth potential

Acting as a catalyst in the technological developments of automobiles

The global autonomous vehicle market demand is estimated to be at approximately 6,700 vehicles in 2020

Anticipated to expand at a CAGR of 63.1% from 2021 to 2030

Per Barron's Market Watch




Autonomous Vehicles



Most of the large OEMs have Autonomous development vehicles for experimentation

The equipment on the roof of this vehicle will be contained within the production vehicle

Large OEMs have been developing Autonomous vehicles for decades



Many sensors are required to understand the adjacent traffic and pedestrians

A significant amount of computing power is required on-board the vehicles

Brake-by wire, Steer-by-wire, and Propulsion-by wire are definite musts

American Center for Mobility (ACM)

ACM, a non-profit product development facility for future mobility, is designed to enable testing, safe validation, and self-certification of connected and automated vehicle technologies.

Located at the historic Willow Run site in southeastern Michigan near Detroit on 500 acres.

It features many assets and a range of testing capabilities including:

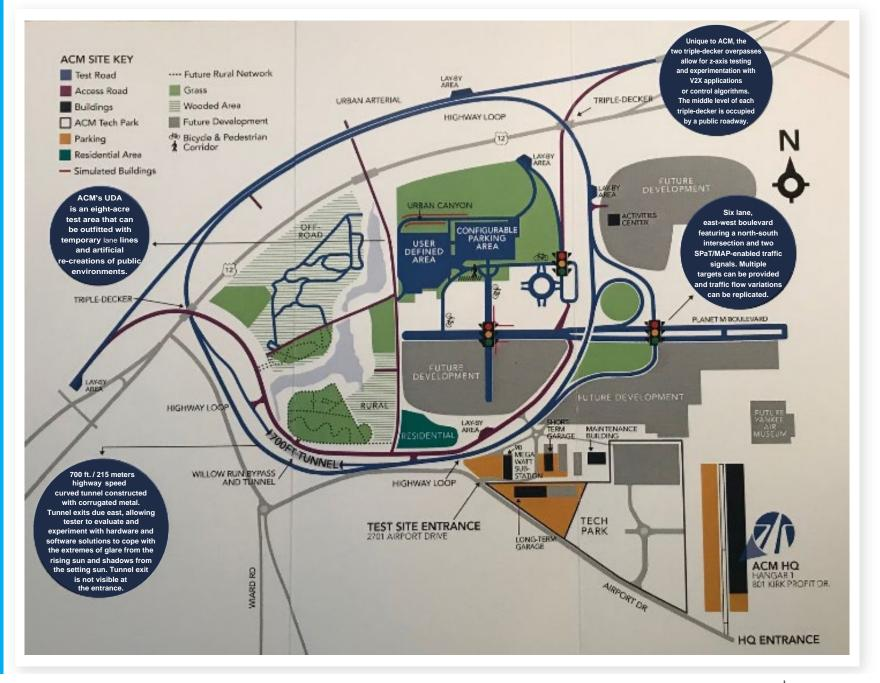
Simulation of virtually any driving condition (snow, sun, rain, sleet)

Extensive network infrastructure (private 4G LTE, WiFi, etc.)

Equipped to enable a combination of simulation, track testing, and on-road testing

Map of ACM

- Current Environment includes:
- 2.5 Mile Highway Loop
- 2+ Lanes (50 to 65 mph)
- Exit and Entrance Ramps
- Triple Decker Bridge
- 700 ft Curved Tunnel, 55 mph
- 1.5 mile Urban Arterial Road
- 6-Lane Boulevard
- 6 x 6 Configurable Intersection
- Urban Canyon
- Parking Environment
- 2 Lane Roundabout
- Bicycle and Pedestrian Corridors
- Networks for data
- Garages- Long and short term
- 41 Intersecting Points
- Cold Chamber





ACM

"I had the opportunity to meet with the engineers at ACM and they took me on tour of the facility."

"I had the opportunity to view an all-day demonstration at the site."

"It is great place to do autonomous development-secure and safe."

www.epri.com



Autonomous Braking Demo




An example of two autonomous vehicles without drivers one braking behind the other.

Start this video.



Autonomous Vehicles



The rearward vehicle was a Honda with a robot inside steering, braking, and accelerating.



The vehicle in front is a faux robotic vehicle capable of steering, braking, and accelerating with speeds up to 65 mph.

Autonomous Platform



Under the faux vehicle is a platform

About 3 inches high

Four 3" diameter imbedded wheels

2 steerable wheels

GPS and other instrumentation

Battery pack

Top speed about 65 mph

Velcro tape to hold the body in place

Autonomous Faux Vehicle










- Made of plastic panels held together with Velcro
- Panels provide radar signature like a vehicle
- Assembled in about 10 minutes by three or four guys



Try the Experiment Again



Start this video.

www.epri.com

Other vehicles



Bicycles



Scooters



Each of these figures becomes mobile and mixes with autonomous vehicles

History –

Bomber Plant at Willow Run in the early 1940s

More than 40,000 workers from across America came together at Willow Run to build more than **8,600 B-24 Liberator bomber aircraft**





B-24 Liberator bombers rolling down the assembly line at Willow Run in 1942.

Bomber Plant at Willow Run



Home of Rosie the Riveter

The Willow Run project in 1941 included:

- A major airport (still used today)
- A 5 million sq. ft. manufacturing plant designed by famed architect Albert Kahn
- A village for the workers, all rising from scratch on former farm fields in less than a year.
- At its peak during the war years, produced B-24 Liberator bombers at the astounding rate of one airplane every hour!
- Detroit was called the "Arsenal of Democracy"

GM Hydramatic Transmission Plant

General Motors purchased the plant in the early 50's from Ford.

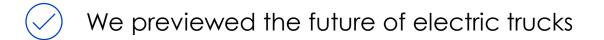
GM designed, developed, and built transmissions at the plant until around 2010

GM was producing more than 35,000 transmissions per day

The GM VOLT transaxle was designed, tested, and validated at this plant



Summary





- We learned about automated charging
- We looked at different transit fleets to understand how they function
- We talked about Autonomous vehicles and how they are developed

I hope this time was beneficial for you





CONTACT:

Mark Kosowski

EPRI

mkosowski@epri.com

248-421-7124

